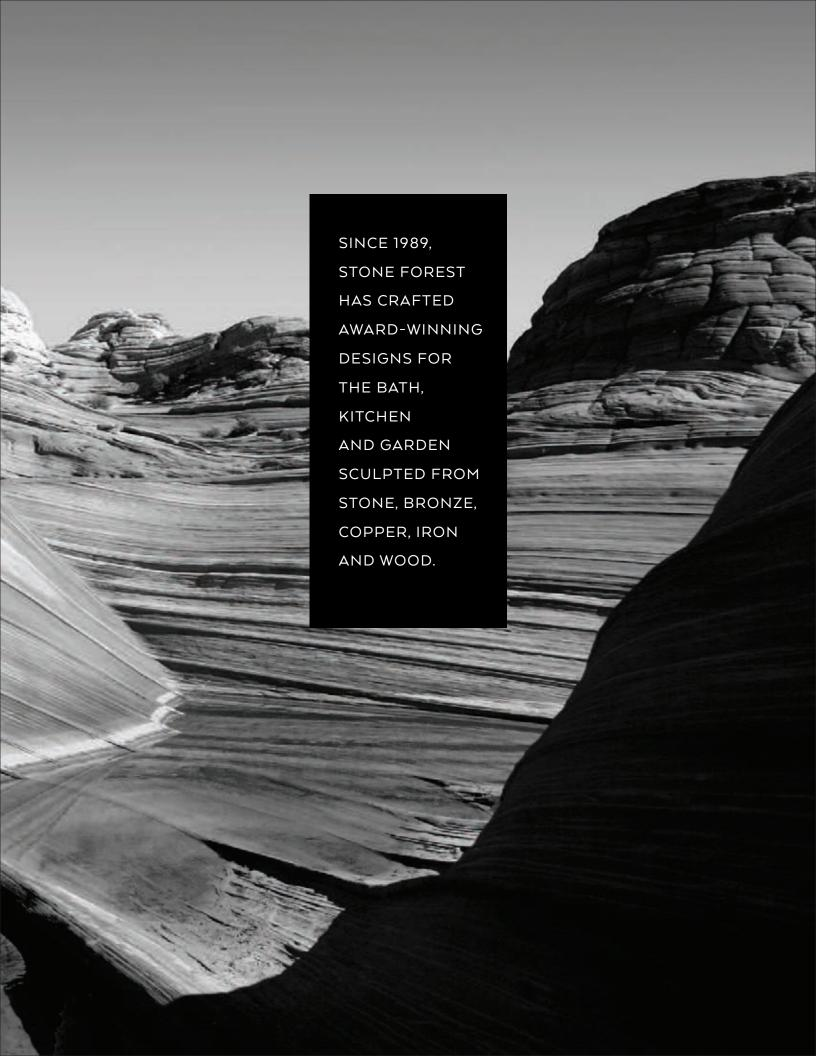

# S T O N E F O R E S T











#### KITCHEN+BATH

6	Our Story
	Products
8	Stone Vessels
28	Natural Vessels
34	Metal Vessels
46	Pedestals + Pedestal Sinks
64	Vanities
78	Wood
80	SYNC Collection
84	Siena Collection
88	Industrial Collection
92	Farmhouse & Prep Sinks
102	Bathtubs
111	Custom
114	Garden & Outdoor Living
118	Materials
119	Projects
121	Specifications

Visit **STONEFOREST.COM** to view our most comprehensive and up to date collection of designs, specifications, and installation instructions.



info@stoneforest.com | Phone 505.986.8883 | toll free 888.682.2987 | fax: 505.982.2712





Stone Forest was founded by Michael Zimber in 1989. Michael's relationship with stone and water began in his early 20s when he worked as a climbing and river guide. Fascinated with the beauty of the rock cliffs he was scaling, he began sculpting blocks of stone in his spare time. After "living the life" as a guide for 10 years, his mother told him to get a real job. Mike figured she was probably right and started thinking about how he could take what he loved about being in the wilderness and somehow bring it into people's homes and gardens. Stone Forest was born.

Twenty-eight years later, Stone Forest is a group of artisans and designers focused on bringing the elegant simplicity of natural materials into the bath and garden. We take our lead from nature's blueprint, emphasizing the quiet beauty of stone, bronze, copper, wood and iron.









# C25 BEVELED ROUND

shown in black granite (BL) also available in charcoal granite (CHL)

18"DIAM × 6"H





# C25 BEVELED ROUND, ALL POLISHED

multi-color onyx (MO)

#### 18"DIAM × 6"H



# C25 BEVELED ROUND

white onyx (WO)

18"DIAM × 6"H





top: C25 BEVELED ROUND, ALL POLISHED honey onyx (HO)

18"DIAM × 6"H

above left:

C25 BEVELED ROUND
honed basalt (HB)

18"DIAM × 6"H

above right:
C35 URBAN
honed basalt (HB)

16"DIAM × 6"H



C35 URBAN carrara marble (CA) 16"DIAM × 6"H



C35 URBAN white onyx (WO)

16"DIAM × 6"H

Please Note: Onyx is a highly variable natural material. Each vessel is one-of-a-kind. Visit our website to view photos showing the variability in color and veining for this material.



#### C35 URBAN

honey onyx (HO)

#### 16"DIAM × 6"H

also available as self-rimming sink (**C54**) (see website)



# C35 URBAN

multi-color onyx (MO)

#### 16"DIAM × 6"H



#### C36 ZEN, ALL POLISHED

white onyx (WO)
also available in multi-color onyx (MO)

18"W×16"D×4.75"H

Reg. U.S. Pat. & TM Off.






C36 ZEN° black granite (BL)  $18"W \times 16"D \times 4.75"H$  Reg. U.S. Pat. & TM Off.


# $\begin{tabular}{ll} EC-20 & SLICE \\ & \begin{tabular}{ll} multi-color onyx (MO) & 20"W \times 18"D \times 4.75"H \\ \end{tabular}$




travertino romano (TR)



black granite (BL)



white onyx (WO)



multi-color onyx (MO)



# C50 VERONA

silver travertine (ST)

available in two sizes:

C50-24: 24" W × 13" D × 4.5" H C50-36: 36" W × 15" D × 4.5" H



C52 MILANO VESSEL
antique gray limestone (AGL)
26"W×15"D×5"H



C52 MILANO VESSEL honed carrara marble (CA) 26"W×15"D×5"H



C52 MILANO VESSEL luna bianca oro marble (LBO) 26"W x 15"D x 5"H

All designs copyright Stone Forest Inc. All rights reserved





 $\label{eq:c57_BENTO_VESSEL}$  honed black granite (HONE BL)  $\cdot$  28" W  $\times$  15" D  $\times$  3" H

C56 OPUS

black granite (BL) • 19.625"  $W \times 18$ "  $D \times 3.25$ " H









# SYNC-VSL SYNC® DROP-IN VESSEL

ice white onyx (WO#1) • US Patent #D607,092 left: honed basalt (HB), pink onyx (PO) and multi-color onyx (MO)

20.5"W × 17"D × 3"H (WITH 21/8" REVEAL)





**C51 ROMA**papiro cream marble (PA)

18"W×15"D×7"H

# C125 AKROTIRI VESSEL

grigio sandstone (GSN)

22.5"W×17.75"D×5"H





#### C101 SN SANDSTONE MOSO VESSEL

sandstone (SN) • 19" $W \times 14$ " $D \times 4$ "H

Sandstone is a highly variable material. Each vessel is one-of-a-kind.

# C130 CERNE LAV SINK

luna bianca oro (LBO) • 17" DIAM  $\times$  6" H

Can be installed above counter or semi-recessed as shown.











#### C26-FCT NATURAL VESSEL WITH FAUCET MOUNT

carved from boulders of gray granite

22-26"W × 6"H

# C26 NATURAL VESSEL

carved from boulders of gray granite

18-22"W×6"H

Each vessel is unique. Size, shape and color will vary.






top: **C27 NATURAL WABI VESSEL**Each is unique. Size, shape and color will vary.


APPROX. SIZE: 15-18" W × 12-17" D × 5"H

bottom: **C28 PEBBLE VESSEL**Each is unique. Size, shape and color will vary.

APPROX. SIZE: 18-22" W × 14-18" D × 5" H











Hamam Trafo Baden at Trafo Hotel Baden, Baden, Switzerland Ushi Tamborriello/ Roger Bernet, architects

All of our copper and bronze products are crafted from 100% recycled material. Our copper sinks are produced from 99.14% pure copper and are lead free.



CP-02 SMALL BEVELED COPPER VESSEL 16" DIAM × 6"H





above:

#### CP-07 UNDERMOUNT OVAL SINK

shown in polished stainless (PSS) also available in brushed stainless (BSS)

19.25 " W X 16.25" D X 6.25" H

left:

# CP-02 C/S

# COPPER/STAINLESS SMALL BEVELED VESSEL

copper exterior with brushed stainless rim and interior shown on industrial pedestal (**PI-INDPED**)

16"DIAM × 6"H



# CP-02 C/S COPPER/STAINLESS SMALL BEVELED VESSEL

copper exterior with brushed stainless rim and interior

16"DIAM × 6"H





# CP-20 BRONZE ORE VESSEL

white bronze (WHT)

also available in golden bronze (GB)

shown with PS31 SINGLE BASALT PEDESTAL

16"DIAM × 6"H

CP-18 BRONZE PAPILLON VESSEL

shown in white bronze (WHT) finish

17"W×11.5"D×6"H



## CP-18 BRONZE PAPILLON VESSEL

shown in weathered bronze (WB) finish


17"W×11.5"D×6"H



# CP-18 BRONZE PAPILLON VESSEL

shown in golden bronze (GB) finish

17" W × 11.5" D × 6" H





#### **CP-17 BRONZE LUNETTE**

golden bronze (GB) finish also available in weathered bronze (WB)

#### $23"W \times 12.375"D \times 9.875"H$

Designed by David Hoptman



## CP-50 NEW BRONZE VERONAVESSEL

shown in white bronze (WHT)

#### CP-50-24: 24"W × 13"D × 4.5"H

Due to the age-old process of sand casting, some pitting can be expected in the surface of all our bronze sinks.



#### CP-09 BRONZE ZEN

shown in golden bronze (GB) finish also available in weathered bronze (WB) and white bronze (WHT)

#### 17"W × 15"D × 3"H

All designs copyright Stone Forest Inc. All rights reserved



CP-11 BRONZE CHALICE™

white bronze (WHT) finish

15"D×9"H

Designed by David Hoptman







# CP-11 BRONZE CHALICE™

golden bronze (GB) finish

15"D × 9"H

Designed by David Hoptman









# C62 VENETO PEDESTAL SINKS

in multi-color onyx (MO)

Opposite:

# C62 VENETO PEDESTAL SINKS

in honed black granite (HONE BL) also available in Silver Travertine (ST), see website









P103 IRON RIBBON PEDESTAL shown with URBAN VESSEL(C35)
32"H


P102 CLASSIC IRON PEDESTAL shown with BEVELED ROUND VESSEL (C25)

28"H











C60 INFINITY PEDESTAL SINK multi-color onyx (MO)

36"H × 30"W × 10"D

# C60 INFINITY PEDESTAL SINK

black granite (BL) also available in carrara marble (CA)

36"H × 30"W × 10"D

opposite:


# C60 INFINITY PEDESTAL SINK

in cumulo granite (CG)

36"H × 30"W × 10"D

Interior Design Magazine's 2016 Best of Year Honoree





#### PS31 BASALT BATH PEDESTAL

shown with white bronze ore vessel (WHT)

30" H × 9" W × 10.5" D

# < PS30 HB-BR TRIPLE BASALT BATH PEDESTAL

shown with brushed brass fittings and golden bronze ore vessel (GB) also available with satin nickel fittings

30" H × 29-37" W × 10.5" D





# PS20 WAVE PEDESTALS

shown in honed basalt (HB), carrara marble (CA) and papiro cream marble (PA)

## 32"H

shown with C35 and C25 Vessel Sinks

note: papiro cream version is available by custom order only and subject to longer lead times

US Patent #D590,485



# C61 ZERO PEDESTAL SINK

honed black granite (HONE BL)

36"H×18"W×19"D

US Patent #D588,681















# A PB-95 PN POLISHED NICKEL SYNC CONSOLE STAND

shown with 24 inch slab vanity in honed basalt (IVG-24 HB) also available in carrara marble

#### SS-05-24 STAINLESS SLAB VANITY STAND

shown with 24 inch slab vanity in carrara marble (IVG-24 CA) also available in honed basalt

# SS-05-31.5 STAINLESS SLAB VANITY STAND

shown with 31.5 inch slab vanity in honed basalt (IVG-31.5 HB) also available in carrara marble







# SYNC-VNT SYNC CONSOLE TOP

available in honed basalt (HB)
and siena silver gray (SSG)
shown with SYNC console stand
(PB-95 PN)





# **C75 BORDEAUX VANITY** available in jerusalem gold limestone (JG) shown with custom vanity base



## C75MD MEDIUM BORDEAUX VANITY

available in carrara marble (CA) shown with brass console legs (LS2C-SF-MD)





C75 BORDEAUX VANITY

available in carrara marble (CA) (top) and jerusalem gold limestone (JG) shown with brass console legs (**LS2C-SF**)



# C90-27SK VINTAGE WASHBASIN

available in polished carrara marble (CA) shown with brass console legs (WMK-TD-27)

Also available in 36" width in honed carrara marble (C90-36SK CA)



# C90-27SK VINTAGE WASHBASIN

available in polished carrara marble (CA) shown with brass console legs (21410-00) with optional 3-piece backsplash



# C90-36SK VINTAGE WASHBASIN 36" honed carrara marble (CA) shown on Steven cabinet

by the Furniture Guild



C90-27SK
VINTAGE WASHBASIN 27"
marquina taupe marble (MT)
on apex brackets (LSWB2A)



# CT-27 VINTAGE COUNTERTOP 27" carrara marble (CA) shown on brass console legs (21410-00 PN) with oval undermount (CP-07 PSS)





# Top: C92-WL30 PETITE RENAISSANCE CONSOLE

on brass wall brackets with towel bar (LSBRKT ABUL) available in honed carrara marble (CA)

30"W × 22.5"D × 5.5"H

Bottom: Shown on brass console legs (LS21BLSFR ABUL)





# C92-42 CA RENAISSANCE CONSOLE

available in honed carrara marble (CA) shown with brass console legs (**LS41BLSFR**)

42"H × 22.5"W × 6"D



 ${\bf C92\text{-}42\ \ RENAISSANCE\ CONSOLE}$  available in marquina taupe marble (MT) shown with brass console legs (\$LS41BLSFR)\$



**C94-24 HARBOR WASHBASIN** luna bianca oro marble (LBO)

42"H × 20"W × 5"D

shown on harbor washbasin stand (**PB-94 PN**) also available as wall mount (see website)











# WD-01 NATURAL EDGE HARDWOOD COUNTERTOP SLABS

Available in 48" or 96" lengths  $(+/-2") \times \text{approx } 22" \text{ deep}$   $\times 2" \text{ thick } (+/-.25")$ 

Shown with ZEN® VESSELS in multi-color onyx (C36 MO)



Please note: Crafted from sustainable hardwood with natural edge. Each countertop is one-of-a-kind. Brackets are decorative only, structural support by installer. Type of wood subject to availability

Shown with

NATURAL VESSELS
(C26-FCT)



# WD-11 HARDWOOD BATH CONSOLE WITH NATURAL EDGE

crafted from hardwood with natural edge shown with C25 in white onyx (WO) available in smaller size, WD-12

WD-11: 72"W × 23"D × 30"H

Please note: Each console is one-of-a-kind. Type of wood subject to availability



SYNC-SK-A
RECTANGULAR SINK

shown in carrara marble (CA) shown with small shelf (SYNC-SLF-A)



# SYNC-SK-A RECTANGULAR SINK

shown in carrara marble (CA) shown with small countertop (SYNC-CT-A)



# SYNC-SK-A RECTANGULAR SINK

shown in honed black granite (HONE BL) shown with large countertop (SYNC-CT-B)

US Patent #D607,092



THE SYNC™ SYSTEM is a trademarked and patented modular concept allowing the user to customize the sink location and configuration, countertop space, and finish height of each setup. Simply start with enough brackets and insert any number of sinks and countertops. Available in carrara marble and honed black granite. Multi-color onyx by special order. Sinks include a stainless steel grid cover. Optional left and right brackets with or without towel bars. Recipient of Interior Design Magazine's 2008 Best of Year Product Design Merit Award, The Decorative Plumbing and Hardware Association's Innovative Product of the Year Award for 2008, and Kitchen & Bath's Magazine's 2009 KB Award.

U.S. PATENT D607,092







top: SYNC-VSL SYNC DROP-IN VESSEL

ice white onyx (WO#1)

**20.5"W × 17"D × 3"H** (with 2.125" reveal)

bottom: SYNC-VNT SYNC CONSOLE TOP

siena silver gray (SSG) • shown with  ${\bf PB-95~PN~SYNC~CONSOLE~STAND}$ 

 $24\text{"W} \times 20.125\text{"D} \times 5\text{"H}$ 

US Patent #D607,092

# SIONATION

TAZZA

BANCO

TAMBURO

CN-01 TAMBURO VESSEL
SI-BN-60 BANCO SHOWER BENCH
C48-60 TAZZA BATHTUB
SI-CHR ADAGIO CHAISE LOUNGE
SI-IN-36 RECESSO CONSOLE

All items carved in siena silver gray (SSG), unless noted





SI-IN-36 RECESSO CONSOLE
SI-MK-36 TRUCCO MAKEUP TABLE

Interior Design Magazine Best of Year Award 2010











Top, left: SI-CS-36 LASTRA CONSOLE shown with C50-36 VERONA VESSEL

Top, right: SI-BN-36 BANCO BENCH shown with CN-01 TAMBURO VESSEL

Center, Left: SI-IN-36 RECESSO CONSOLE

Center, right: SI-CS-36 LASTRA CONSOLE shown in travertino romano with C28 PEBBLE VESSEL

Bottom, left: **SI-IN-36 RECESSO CONSOLE** with optional cabinet





















**THE INDUSTRIAL COLLECTION** harkens back to a time when America made things, and made them well. Included in the collection are the Industrial Console and the bronze Ore Vessel, as well as matching accessories, derived from the working components of the console and reconfigured to organize your bathroom necessities







# CO4-KT NEW HAVEN FARMHOUSE SINK

shown in carrara marble (CA) also available in honed basalt (HB)

33"W × 22"D × 10"H

Note: If your client prefers a smooth front panel without the carved inset detail, the CO4-KT can be turned around to feature a simple, polished front apron.



# CO4-CNC WAVE FRONT FARMHOUSE SINK

shown in honed basalt (HB)

33"W × 22"D × 10"H

Wave tiles also available in honed basalt (TI-WV)

9"× 9"× 3/8"

Interior Design Magazine Best of Year Award finalist 2015



# CO4-33PF FARMHOUSE SINK POLISHED FRONT

shown in black granite (BL)

33"W × 22"D × 10"H



# CO4-33 FARMHOUSE SINK ROUGH FRONT

available in beige granite (BE) and black granite (BL)

33"W × 22"D × 10"H



# CO4-33 NATURAL FRONT FARMHOUSE SINK

black granite with natural front apron

33"W × 22"D × 10"H

also available with double basin

(CO4-33D NF)





# CUSTOM DOUBLE BASIN FARMHOUSE SINK

travertino romano (TR)

# C04-V01 VERSAILLES FARMHOUSE

papiro cream marble (PA)

33" W × 22" D × 10" H



# CO4-SR1 DROP-IN BAR SINK

black granite (BL), includes cutting board

24"W×16"D×6"H





# CO4-OTD-42 SALUS POTTING SINK

honed black granite (HONE BL)

42"W×24"D×8"H

shown with salus stand (**WD-OTD**)





CP-14 COPPER
VEGGIE SINK
OD: 17.5" DIAM X 8"
ID: 15" DIAM X 8" H
includes cutting board (see website)



CP-22 BAR SINK shown in polished stainless (PSS) 15 " W X 15" D X 7 1/2" H



CP-22 BAR SINK shown in brushed stainless (BSS) 15 " W X 15" D X 7 1/2" H



# CP-04 COPPER FARMHOUSE SINK

copper exterior and interior

### 30"W X 19"D X 10"H

Stone Forest's innovative double-wall construction joins two sheets of 16 ga. recycled copper to make the CP-04 the sturdiest copper sink on the market. The walls are foam-filled to reduce reverberation and add rigidity. This Copper Farmhouse sink will be the strong, silent partner in your kitchen.

NOTE: Both of these Farmhouse sinks can be placed in the cabinet to feature the hammered surface on the apron, or turned around for a smooth finish on the front face.



### CP-04-33 C/S COPPER/STAINLESS FARMHOUSE SINK

copper exterior/stainless interior

### 33"W X 22"D X 10"H

Our unique Copper/Stainless Farmhouse sink combines 16ga. recycled copper with 18ga. stainless steel, uniting the low-maintenance attributes of stainless steel with the warm hues of copper.

All sides are fully double-walled, allowing the sink to be mounted flush with the counter, under-mounted, or installed with a portion of the sink standing proud of the counter.







# C46-68 PAPILLON BATHTUB

shown left in silver travertine (ST) and below in sandstone (SN) also available in black granite (BL) and limestone (LI), see website sandstone and silver travertine are highly variable materials.







# C41-68 OLD WORLD BATHTUB

carrara marble (CA)

# C43 CALMA BATHTUB

limestone (LI) also available in marquina taupe (MT)





# C40-NAT NATURAL BATHTUB

each is unique private residence in British Virgin Islands photo courtesy of Werner Straube Photography





## C46-68 PAPILLON BATHTUB

limestone (LI)

## C46-68 PAPILLON BATHTUB

cumulo granite (CG)

Good Design Award 2016 from the Chicago Athenaeum Museum of Architecture and Design

Better Homes & Gardens, Beautiful Kitchens & Baths, 30 most innovative products 2016



## C40-72 OVAL BATHTUB

black granite (BL)

Soaring Wings residence, Austin TX
Winn Wittman architect





Stone Forest has been creating custom designs for residential and commercial projects for over twenty-five years. Our ability to collaborate with the design community and execute quality custom work is without parallel.

Visit our website to view more custom work and projects:

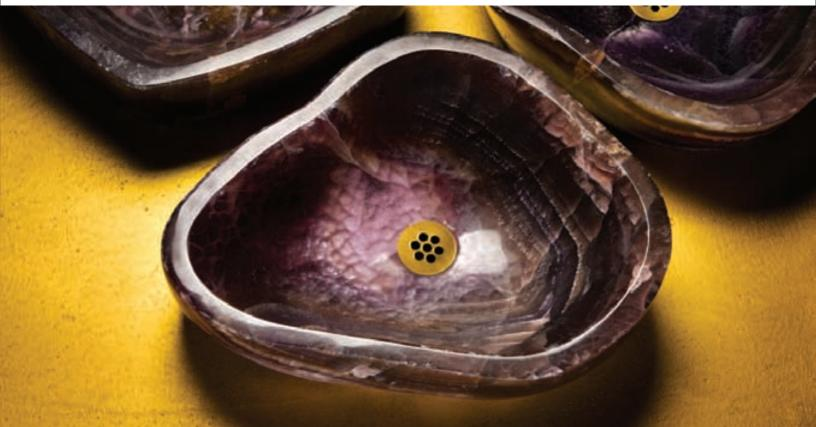
STONEFOREST.COM

















opposite, clockwise from top left:

#### BARREL SINK

multi-color onyx (MO)

## ART DECO PEDESTAL SINK

calacatta marble

#### CUSTOM DOUBLE SLAB VANITY

honed basalt (HB)

## ONYX WABIS

purple onyx

clockwise from top left:

## CUSTOM MIZU PEDESTAL SINK

wallace cunningham & associates black granite (BL)

# RUSTIC PEDESTAL SINK

paul davis interiors papiro cream marble (PA)

#### **CUSTOM SHOWER**


honed basalt (HB)



View a comprehensive selection of Stone Forest's Garden Collection by visiting **stoneforest.com** 









above left:

## GF50-39 TRIPLE BASALT FOUNTAIN

various sizes, each is unique

above right:

## GFS-F36 HELIOS FIRE VESSSEL

blue-gray granite (BG)

36" DIAM × 16" H

left:

#### GF62-72 RIBBED WATERWALL FOUNTAIN

blue-gray granite (BG)

33.5" W × 17.75" D × 72" H



DF01-CUST MARU FOUNTAIN





GF45 WATER TABLE FOUNTAIN

DC22 BASALT BENCH




## GF70-LG LARGE PEBBLE FOUNTAIN

available in jurassic and onyx materials 48" H

# DFS-60 LG PEBBLE SEATS

available in jurassic, green marble and multi color onyx

all pebble fountains and seats are unique. shape, color, and size will vary.





Stone Forest designs are sculpted from single blocks of stone that were formed millions of years ago. A block of stone represents centuries of accumulated time and we like to think of them as "recorders of nature's memory."

Stone Forest's reputation rests on combining the highest quality natural materials with exceptional designs and outstanding craftsmanship. It all begins with the relationships we've developed over the last 28 years with the most respected quarries in the world.

As we cut into a block, a mystery is revealed as the unique characteristics of the stone come to light. These include individual fingerprints of nature, such as anomalies in the form of areas of enhanced coloration and unusual veining and swirls of color in the stone. Much of the actual carving is done by hand with calculated blows from a hammer and chisel. We also use small diamond saws and hand-held polishing tools, but because the sinks are not machined each will be a little different, and truly exceptional. They will not be perfectly symmetrical and there will be small variations in size. Each block of stone also has its own personality expressed in slight differences in the makeup of its crystalline structure, depth of color and vein pattern.

We hope our clients will appreciate the wonders of natural stone and its unique characteristics. We never want to ask this incredible material to be something that it is not. — Michael Zimber & Michael Cahill



**TRAFO HOTEL BADEN**Switzerland





YELLOWSTONE CLUB Montana





ROYAL MIRAGE PHASE III Dubai




STONEFOREST.COM





HOTEL FLORBLANCA Costa Rica






SOARING WINGS >
Austin, Texas

**ST. REGIS**Dubai

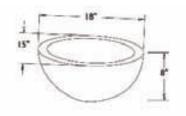




# PRODUCT SPECIFICATIONS



CO3 OVAL VESSEL



■ Rough exterior with polished rim and interior

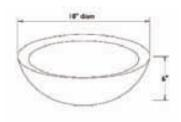
Available in: Beige granite (BE)Blue/Gray granite (BG)

■ Approx 70 lbs

■ UPC® listed



C25 BEVELED ROUND VESSEL



■ Rough exterior with polished rim and interior

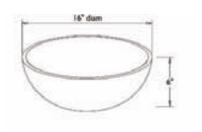
- Approx 60 lbs
- cUPC® listed

Available in: Black granite (BL) Charcoal granite (CHL)

■ Polished and honed materials: Carrara marble (CA) Honed basalt (HB) Multi-color Onyx (MO) Honey Onyx (HO) White Onyx (WO)



C35 URBAN VESSEL



■ Hand carved to thinnest possible tolerances

■ Polished interior and exterior

Available in: Carrara marble (CA) Honed basalt (HB) Honey Onyx (HO) Multi-color Onyx (MO) White Onyx (WO)

■ Approx 30 lbs

■ cUPC® listed

- Required drains can be purchased through Stone Forest: 9054D grid drain, 9058D lift & turn drain, or 9050ZB Zero drain
- DO NOT use pop-up drains
- USE ONLY Stain-Free plumbers putty that specifically states safe for granite and marble

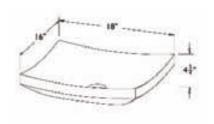




C36 ZEN VESSEL

- Rough sides with polished interior
- cUPC® listed


■ Available in: Black granite (BL) Multi-color Onyx (MO) All Polished White Onyx (WO) All Polished



- See website for recommended faucet location
- Approx 40 lbs



C50-24 VERONA VESSEL



- Approx 45 lbs
- cUPC® listed

■ Available in: Black granite (BL) Cumulo granite (CG) Multi-color Onyx (MO)

Silver Travertine (ST) Travertino Romano (TR) White Onyx (WO)



C50-36 **VERONA VESSEL** 



■ Approx 95 lbs

- Available in: Cumulo granite (CG)
  - Multi-color Onyx (MO)
  - Siena Silver Gray (SSG)

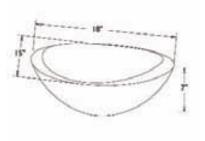
  - Silver Travertine (ST)
  - Travertino Romano (TR)

■ cUPC® listed

- Required drains can be purchased through Stone Forest: 9054D grid drain, 9058D lift & turn drain, or 9050ZB Zero drain
- DO NOT use pop-up drains
- USE ONLY Stain-Free plumbers putty that specifically states safe for granite and marble



C51 ROMA VESSEL

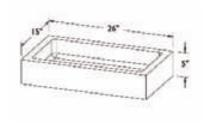


■ Approx 75 lbs

Available in: Papiro Cream marble (PA) ■ cUPC<sup>®</sup> listed



C52 MILANO VESSEL



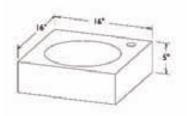
- Approx 80 lbs
- All honed

 Available in: Carrara marble (CA)
 Antique Gray Limestone (AGL)
 Luna Bianca Oro marble (LBO)





C55 CIRQUE VESSEL



- Polished interior and exterior
- Includes hole drilling for single hole faucet
- Available in: Black granite (BL) Sandstone (SN)

- Approx 80 lbs
- UPC® listed

- Required drains can be purchased through Stone Forest: 9054D grid drain, 9058D lift & turn drain, or 9050ZB Zero drain
- DO NOT use pop-up drains
- USE ONLY Stain-Free plumbers putty that specifically states safe for granite and marble



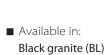


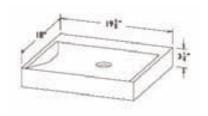
■ Polished interior and exterior

■ Approx 80 lbs

■ cUPC® listed

C56 OPUS VESSEL

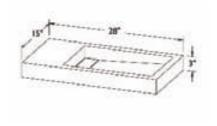




- Specify quantity and location of faucet holes when ordering
- Each is one-of-a-kind. Color and veining will vary.



C57 BENTO VESSEL



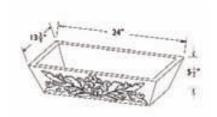
- Honed interior and exterior
- Approx 85 lbs
- cUPC® listed

- Available in:

  Honed Black granite (HONE BL)
- Includes granite Drain Cover
- Please specify quantity and location of any faucet holes when ordering



VERSAILLES BASIN



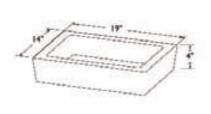
- Approx 80 lbs
- Available in:

Travertino Romano (TR)

- Required drains can be purchased through Stone Forest: 9054D grid drain, 9058D lift & turn drain, or 9050ZB Zero drain
- DO NOT use pop-up drains
- USE ONLY Stain-Free plumbers putty that specifically states safe for granite and marble



C101 SANDSTONE MOSO VESSEL



Available in:Sandstone (SN)

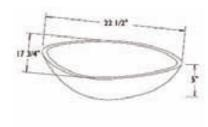
■ Each is one-of-a-kind. Color and veining will vary.

■ All Polished

■ Approx 55 lbs



C125 AKROTIRI VESSEL



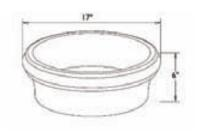
Available in: Grigio Sandstone (GSN)

■ All polished

■ Approx 35 lbs



C130 CERNE LAV SINK



■ Available in: Luna Bianca Oro marble(LBO)

NOTE: the Cerne can be installed above counter or semi-recessed as shown

■ All honed

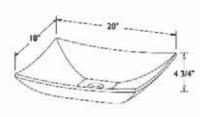
■ Approx 50 lbs

- Required drains can be purchased through Stone Forest: 9054D grid drain, 9058D lift & turn drain, or 9050ZB Zero drain
- DO NOT use pop-up drains
- USE ONLY Stain-Free plumbers putty that specifically states safe for granite and marble






EC-20 SLICE VESSEL



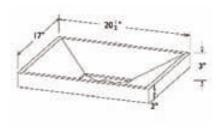
■ All polished

Available in: Multi-color Onyx (MO) ■ Approx 40 lbs

■ cUPC® listed



SYNC-VSL SYNC VESSEL



Available in:
 Honed basalt (HB)
 Multi-color onyx (MO)
 Pink onyx (PO)
 White onyx (WO)

■ Cutout in countertop needs to be 13" W x 16 1/2" D

■ Sink has a 2 1/8" reveal above the countertop when installed

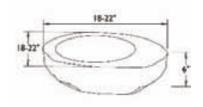
■ Approx 80 lbs

- Required drains can be purchased through Stone Forest: 9054D grid drain, 9058D lift & turn drain, or 9050ZB Zero drain
- DO NOT use pop-up drains
- USE ONLY Stain-Free plumbers putty that specifically states safe for granite and marble



C26 NATURAL VESSEL

All one-of-a-kind Natural Vessels are carved from a granite boulder. Shape, size and color will vary.



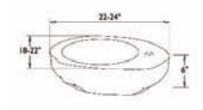
Available in: Gray granite with Weathered Exterior ■ Approx 90 lbs

■ cUPC® listed



C26-FCT NATURAL VESSEL WITH FAUCET MOUNT

■ Each Natural Vessel is drilled to accommodate most single-hole faucets and is counter-bored on the underside for easier installation Available in: Gray granite with Weathered Exterior

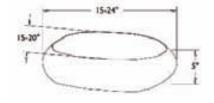


■ Approx 90 lbs

■ cUPC® listed



C27 NATURAL WABI VESSEL



■ Each one-of-a-kind Natural Wabi Vessel is carved from a granite boulder. Shape, size and color will vary. NOTE: Colors are highly variable

■ Color varies

■ Approx 40-70 lbs

■ cUPC® listed



C28
PEBBLE VESSEL



■ Each one-of-a-kind Pebble Vessel is carved from a granite boulder. Shape, size and color will vary.

■ Polished rim and basin

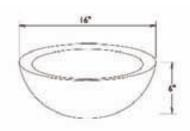
■ Approx 40-80 lbs

- Required drains can be purchased through Stone Forest: 9054D grid drain, 9058D lift & turn drain, or 9050ZB Zero drain
- DO NOT use pop-up drains
- USE ONLY Stain-Free plumbers putty that specifically states safe for granite and marble





CP-02 SMALL BEVELED COPPER VESSEL

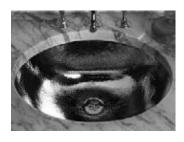


Available in: Antique light copper (CP) Copper/stainless (C/S)

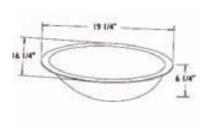
■ Stone Forest copper sinks are hand patinated. Expect variations in finish. Please refer to copper care and maintenance on website.

■ Heavy 16 gauge, double wall construction, foam filled

■ Approx 10 lbs



CP-07 UNDERMOUNT OVAL SINK



■ Heavy 16 gauge stainless

■ Hand Hammered finish

Available in: Polished Stainless (PSS) Brushed Stainless (BSS)

■ Approx 15 lbs



CP-09 BRONZE ZEN VESSEL



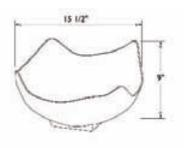
- Sand Cast Bronze
- Finishes:
  Golden Bronze (GB)
  Weathered Bronze (WB)
  White Bronze (WHT)
- Stone Forest bronze sinks are hand patinated. Expect variations in finish. Please refer to bronze care and maintenance on website.
- Approx 25 lbs

- Required drains can be purchased through Stone Forest: 9054D grid drain, 9058D lift & turn drain, or 9050ZB Zero drain
- DO NOT use pop-up drains
- **USE ONLY** Stain-Free plumbers putty



CP-11 BRONZE CHALICE

Designed by Santa Fe Artist David Hoptman.

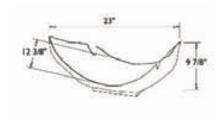


- Sand Cast Bronze
- Finishes:
  Golden Bronze (GB)
  Weathered Bronze (WB)
  White Bronze (WHT)
- Stone Forest bronze sinks are hand patinated. Expect variations in finish. Please refer to bronze care and maintenance on website.
- Approx 25 lbs



#### CP-17 BRONZE LUNETTE

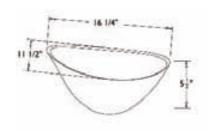
Designed by Santa Fe Artist David Hoptman.



- Sand Cast Bronze.
- Finishes:
  Golden Bronze (GB)
  Weathered Bronze (WB)
- Stone Forest bronze sinks are hand patinated. Expect variations in finish. Please refer to bronze care and maintenance on website.
- Approx 25 lbs



CP-18 BRONZE PAPILLON VESSEL

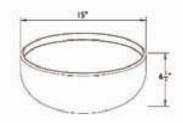


- Sand Cast Bronze
- Available in:
   Golden Bronze (GB)
   Weathered Bronze (WB)
   White Bronze (WHT)
- Stone Forest bronze sinks are hand patinated. Expect variations in finish. Please refer to bronze care and maintenance on website.
- Approx 20 lbs

- Required drains can be purchased through Stone Forest: 9054D grid drain, 9058D lift & turn drain, or 9050ZB Zero drain
- DO NOT use pop-up drains
- **USE ONLY** Stain-Free plumbers putty



CP-20 BRONZE ORE VESSSEL

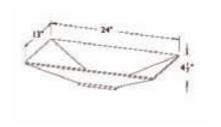


- Sand Cast Bronze
- Available in: Golden Bronze (GB) White Bronze (WHT)

- Stone Forest bronze sinks are hand patinated. Expect variations in finish. Please refer to bronze care and maintenance on website.
- Approx 30 lbs
- Due to the process of sand casting, variations in the exterior texture are to be expected. If this is not acceptable, please choose another design.



CP-50-24 BRONZE VERONA

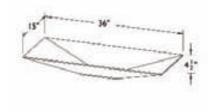


- Sand Cast Bronze
- Available in: White Bronze (WHT)
- Approx 18 lbs

- Stone Forest bronze sinks are hand patinated. Expect variations in finish. Please refer to bronze care and maintenance on website.
- Due to the process of sand casting some finishing marks, minor pitting, and small color anomalies may occur on our handcrafted bronze sinks



CP-50-36 BRONZE VERONA

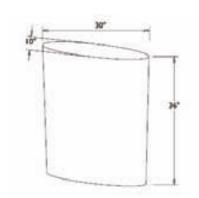


- Sand Cast Bronze
- Available in: White Bronze (WHT)
- Approx 50 lbs

- Stone Forest bronze sinks are hand patinated. Expect variations in finish. Please refer to bronze care and maintenance on website.
- Due to the process of sand casting some finishing marks, minor pitting, and small color anomalies may occur on our handcrafted bronze sinks
- Required drains can be purchased through Stone Forest: 9054D grid drain, 9058D lift & turn drain, or 9050ZB Zero drain
- DO NOT use pop-up drains
- **USE ONLY** Stain-Free plumbers putty



C60 INFINITY SINK



Available in:
 Polished Black granite (BL)
 Cumulo granite (CG)
 Multi-color Onyx (MO)

- Custom sizes can be made
- Approx 800 lbs
- cUPC® listed



C60D INFINITY SINK



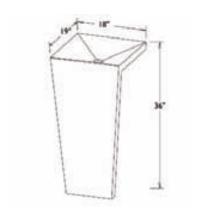
Available in:Cumulo granite (CG)

- Custom sizes can be made
- Approx 800 lbs



C61 ZERO PEDESTAL SINK

- Available in: Honed Black granite (HONE BL)
- Mounting Bracket included
- Approx 180 lbs
- cUPC® listed



- Required drains can be purchased through Stone Forest: 9054D grid drain, 9058D lift & turn drain, or 9050ZB Zero drain
- DO NOT use pop-up drains
- USE ONLY Stain-Free plumbers putty that specifically states safe for granite and marble



C62 VENETO SINK

- Available in:
   Honed Black granite (HONE BL)
   Multi-color onyx (MO)
   Siena Silver Gray (SSG)
   Silver travertine (ST)
- Approx 650 lbs

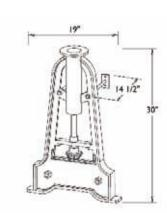




■ Available in cast iron with hot wax finish

## PI-INDPED INDUSTRIAL PEDESTAL

- Can be used with any vessel sink
- Designed to fit most p-traps and bottle traps inside central cylinder
- Waste rough-in will be approximately 21-24" from finished floor
- See website for installation instructions



■ Approx 50 lbs



P102 CLASSIC IRON PEDESTAL

- Hand forged iron with hot wax finish
- Approx 50 lbs
- Can be used with any Stone Forest vessel sink
- Secure vessel to pedestal using #910VC Drain Lock



- Required drains can be purchased through Stone Forest: 9054D grid drain, 9058D lift & turn drain, or 9050ZB Zero drain
- DO NOT use pop-up drains
- USE ONLY Stain-Free plumbers putty that specifically states safe for granite and marble



P103 IRON RIBBON PEDESTAL

- Hand forged iron with hot wax finish
- Approx 50 lbs
- Can be used with any 6" high round vessel sink. 16" diam sinks sit on top ring, 18" diam sinks rest on tines
- Set screws can be used to stabliize vessel





Available in: Carrara marble (CA) Honed basalt (HB)

## PS20 WAVE PEDESTAL

- Can be used with any vessel sink
- Mounting bracket included
- We recommend the use of 910VC drain lock with this pedestal
- Approx 150 lbs

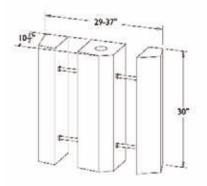




PS30 HB TRIPLE BASALT BATH PEDESTAL

Cut from a single column of basalt. Each pedestal set is one-of-a-kind, including variations in color and shape.

- Fittings available in brushed brass (BR) or satin nickel (SN)
- Distance between pedestals is adjustable up to 8 inches
- Works best with these vessel sinks: CP-20 Ore Vessel, CP-02 C/S Copper/ Stainless Vessel or C25 HB Round Vessel



- We recommend the use of 910VC drain lock with this pedestal
- Approx 250 lbs
- Required drains can be purchased through Stone Forest: 9054D grid drain, 9058D lift & turn drain, or 9050ZB Zero drain
- DO NOT use pop-up drains
- USE ONLY Stain-Free plumbers putty that specifically states safe for granite and marble



PS31 HB SINGLE BASALT BATH PEDESTAL

Cut from a single column of basalt. Each pedestal set is one-of-a-kind, including variations in color and shape.



- We recommend the use of 910VC drain lock with this pedestal
- Approx 100 lbs



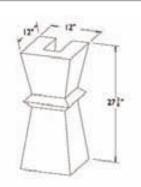


■ Softwood with light stain finish

■ Must be used with either CS10 or CS11 Polished Countertop

PW01 MADERA PEDESTAL

Brancusi inspired pedestal crafted from solid timber. Its beauty is enhanced by the random checking which occurs as it ages naturally.



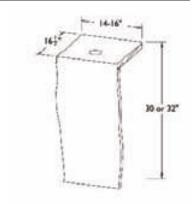
- Can be used with any Stone Forest vessel sink
- For counter specs and drilling options see website
- We recommend the use of 910VC drain lock with this pedestal
- Approx 50 lbs



WD-05 L-SLAB PEDESTAL

Hardwood with natural edge Each L-Slab is one-of-a-kind Type of wood subject to availability

- Optional heights of 30" and 32" are available. Specify height when ordering
- Mounting bracket included, you must have blocking installed in the wall prior to installation



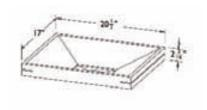
- We recommend the use of 910VC drain lock with this pedestal
- Approx 40 lbs
- Required drains can be purchased through Stone Forest: 9054D grid drain, 9058D lift & turn drain, or 9050ZB Zero drain
- DO NOT use pop-up drains
- USE ONLY Stain-Free plumbers putty that specifically states safe for granite and marble



SYNC-SK-A SYNC SYSTEM RECTANGULAR SINK



COLLECTION



Available in: Honed black granite (HONE BL) Carrara marble (CA)


- Must be used with SYNC system brackets, #SYNC-BR-17
- 1 bracket will be required for each open side of your layout along with 1 bracket between any and all adjoining sink(s) and countertop(s).
- Includes stainless steel grid cover (sink can be custom made without the stainless grid for commercial use)
- Approx 75 lbs



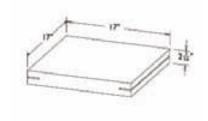
SYNC-CT-A
SYNC SYSTEM
SMALL COUNTERTOP



- Available in: Honed black granite (HONE BL) Carrara marble (CA)
- Must be used with SYNC system brackets, #SYNC-BR-17
- 1 bracket will be required for each open side of your layout along with 1 bracket between any and all adjoining sink(s) and countertop(s)
- Approx 30-40 lbs



SYNC-CT-B SYNC SYSTEM LARGE COUNTERTOP



- Available in: Honed black granite (HONE BL) Carrara marble (CA) Stainless steel (SS)
- Must be used with SYNC system brackets, #SYNC-BR-17
- 1 bracket will be required for each open side of your layout along with 1 bracket between any and all adjoining sink(s) and countertop(s)
- Approx 50-60 lbs

- Required drains can be purchased through Stone Forest: 9054D grid drain, 9058D lift & turn drain, or 9050ZB Zero drain
- DO NOT use pop-up drains
- USE ONLY Stain-Free plumbers putty that specifically states safe for granite and marble





SYNC-SLF-A SYNC SYSTEM SMALL SHELF

Must be used with SYNC system brackets, #SYNC-BR-6



 Available in: Honed black granite (HONE BL)
 Carrara marble (CA)

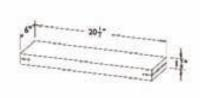
■ 1 bracket will be required for each open side of your layout along with1 bracket between any adjoining shelves

■ Approx 20 lbs



SYNC-SLF-B SYNC SYSTEM LARGE SHELF

Must be used with SYNC system brackets, #SYNC-BR-6



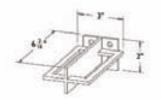
Available in: Honed black granite (HONE BL) Carrara marble (CA)

■ 1 bracket will be required for each open side of your layout along with 1 bracket between any adjoining shelves

■ Approx 30 lbs




SYNC-BR-6 SYNC SHELF BRACKET



■ Brushed Stainless Steel

■ For use with 17" and 20.5" shelves (#SYNC-SLF-A, #SYNC-SLF-B)

■ Universal bracket for left, middle, and right positions



SYNC-BR-17 SYNC SYSTEM BRACKET

Universal bracket for left, middle, and right positions

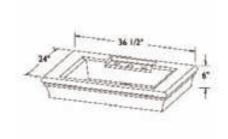


■ Brushed Stainless Steel

- For use with SYNC Countertops and Sinks (#SYNC-SK-A, #SYNC-CT-A, #SYNC-CT-B)
- Optional left and right brackets available without towel bars (#SYNC-BR-L, #SYNC-BR-R)
- Required drains can be purchased through Stone Forest: 9054D grid drain, 9058D lift & turn drain, or 9050ZB Zero drain
- DO NOT use pop-up drains
- USE ONLY Stain-Free plumbers putty that specifically states safe for granite and marble



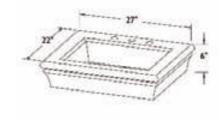
C75 BORDEAUX VANITY



- Carved from a single block of stone
- Available in: Carrara marble (CA)Jerusalem Gold limestone (JG)
- Drilled to accept most 8"c.c. lavatory faucets
- Made to fit brass console legs, #LS2C-SF
- Approx 250 lbs
- cUPC® listed



C75MD MEDIUM BORDEAUX VANITY

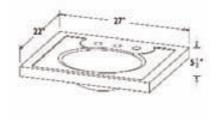


- Carved from a single block of stone
- Available in: Carrara marble (CA)

- Drilled to accept most 8" c.c. lavatory faucets
- Made to fit brass console legs, #LS2C-SF-MD
- Approx 180 lbs
- cUPC® listed



C90-27SK VINTAGE WASHBASIN NO SPLASH



- Carved from a single block of stone
- Available in: Carrara marble (CA)
   Marquina Taupe marble (MT)
- All Polished

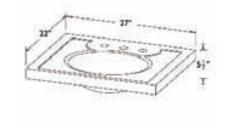
- Optional 3-piece splash available
- Drilled to accept most 8" c.c. lavatory faucets
- Made to fit brass console legs, #WMK-TD-27 or #21410-00
- Approx 120 lbs
- cUPC® listed

- Required drains can be purchased through Stone Forest: 9054D grid drain, 9058D lift & turn drain, or 9050ZB Zero drain
- DO NOT use pop-up drains
- USE ONLY Stain-Free plumbers putty that specifically states safe for granite and marble





C90-36SK VINTAGE WASHBASIN

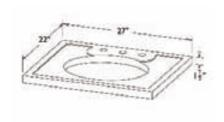


- Available in: Carrara marble (CA)
- All Honed

- Designed to fit as a top on standard 36" vanity base cabinet
- Optional 3-piece splash available
- Drilled to accept most 8" c.c. lavatory faucets
- Made to fit brass console legs, #LS2TLSFV36
- Approx 45 lbs



CT-27 VINTAGE CONSOLE

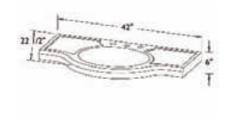


- Available in:Carrara marble (CA)
- Made to fit brass console legs #21410-00
- Designed to fit 14 x17 standard oval undermount sinks, including our CP-07 stainless steel oval
- Includes pre-set anchors, clips and bolts





C92-42 RENAISSANCE CONSOLE TOP



- lacktriangle Carved from a single block of stone
- Available in: Carrara marble (CA)
   Marquina Taupe marble (MT)
- All Honed

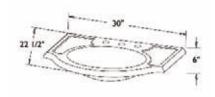
- Drilled to accept most 8" c.c. lavatory faucets
- Made to fit brass console legs, #LS41BLSFR
- Approx 200 lbs

- Required drains can be purchased through Stone Forest: 9054D grid drain, 9058D lift & turn drain, or 9050ZB Zero drain
- DO NOT use pop-up drains
- USE ONLY Stain-Free plumbers putty that specifically states safe for granite and marble



C92-WL30 PETITE RENAISSANCE

Carved from a single block of stone



Available in:Carrara marble (CA)

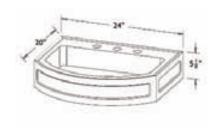
- All Honed
- Approx 90 lbs

■ Drilled to accept most 8"c.c. lavatory faucets

■ Made to fit brass wall bracket #LSBRKT, basic brackets PI-C92, or brass console legs #LS21BLSFR



C94-24 HARBOR WASHBASIN



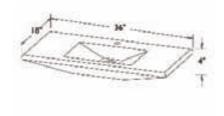
■ Available in: Luna Bianca Oro marble (LBO)

■ Made to fit Harbor Washbasin Stand #PB-94

■ Approx 150 lbs



C98-36 CORTINA CONSOLE



- Carved from a single block of stone
- Available in: Carrara marble (CA), All Polished.
- Please specify quantity and location of any faucet holes when ordering
- Made to fit brass console legs, #LS2M-SF
- Approx 150 lbs

- Required drains can be purchased through Stone Forest: 9054D grid drain, 9058D lift & turn drain, or 9050ZB Zero drain
- DO NOT use pop-up drains
- USE ONLY Stain-Free plumbers putty that specifically states safe for granite and marble





IVG-24 SLAB VANITY



- Available in: Carrara marble (CA) Honed basalt (HB)
- Fits SS-05-24 stainless stand
- Please specify quantity and location of any faucet holes when ordering. See price list for drilling charges.
- - Approx 120 lbs
  - cUPC® listed



SS-05-24 STAINLESS STAND

- Brushed stainless steel
- Free standing, includes leveling feet
- Fits IVG-24 slab vanity
- Approx 20 lbs





IVG-31.5 SLB VANITY

- Available in: Carrara marble (CA) Honed basalt (HB)
- Fits SS-05-31.5 stainless stand
- Please specify quantity and location of any faucet holes when ordering. See price list for drilling charges.
- Approx 160 lbs
- cUPC® listed

- Required drains can be purchased through Stone Forest: 9054D grid drain, 9058D lift & turn drain, or 9050ZB Zero drain
- DO NOT use pop-up drains
- USE ONLY Stain-Free plumbers putty that specifically states safe for granite and marble



#### SS05-31.5 STAINLESS STAND



■ Brushed stainless steel

■ Fits IVG-31.5 slab vanity

■ Approx 20 lbs

■ Free standing, includes leveling feet



PI-INDCON
INDUSTRIAL CONSOLE



- Cast Iron/Luna Bianca marble
- Countertop can be drilled for most configurations of sinks and faucets.

  Some areas cannot be drilled due to the upper support bars of the console.
- Can be used with most Stone Forest vessel sinks
- Console can be adjusted between 30-36"H and then disabled once installed

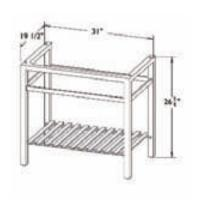
■ Approx 390 lbs



SS-12 STAINLESS STAND

- Brushed stainless steel
- Approx 25 lbs

- Choose a Stone Forest vessel to complete the set. Styles that work well include: C25, C26, C26-FCT, C35, CP-01, CP-02 CP, CP-02 C/S, C50-24, and C52.
- Free standing, includes leveling feet
- Fits #CS12 Washtable Countertops



- Required drains can be purchased through Stone Forest: 9054D grid drain, 9058D lift & turn drain, or 9050ZB Zero drain
- DO NOT use pop-up drains
- USE ONLY Stain-Free plumbers putty that specifically states safe for granite and marble





SYNC-VNT SYNC CONSOLE TOP



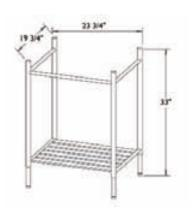
Available in: Honed basalt (HB)Siena Silver Gray (SSG)

■ Made to fit SYNC Console Stand #PB-95

■ Approx 120 lbs



PB-95 PN SYNC CONSOLE STAND



Available in:Polished Nickel (PN)

■ Made to fit SYNC Console Top (SYNC-VNT) and Slab Vanity (IVG-24)

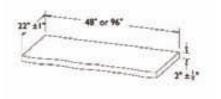
■ Approx 30 lbs



WD-01 HARDWOOD COUNTERTOP



■ Specify drill holes needed when ordering



- Type of wood subject to availability
- Approx 40-80 lbs

- Custom sizes available
- Each is one-of-a-kind
- Required drains can be purchased through Stone Forest: 9054D grid drain, 9058D lift & turn drain, or 9050ZB Zero drain
- DO NOT use pop-up drains
- USE ONLY Stain-Free plumbers putty that specifically states safe for granite and marble



CN-01 TAMBURO VESSEL



Available in:Siena Silver Gray (SSG)

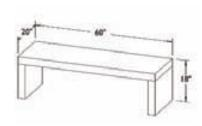
■ Do not use bottle traps. Traditional "P"Traps allow for an easier installation and future maintenance

■ Drain rough-in needs to be 6" above the finished surface that the Tamburo Vessel will sit on

■ Approx 150 lbs



SI-BN-60 SIENA BANCO SHOWER BENCH

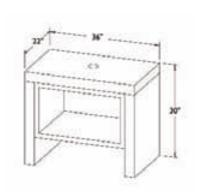


Available in: Siena Silver Gray (SSG)

■ Approx 600 lbs



SI-CS-36 SIENA LASTRA CONSOLE



- Available in: Siena Silver Gray (SSG)
- Approx 450 lbs
- Required drains can be purchased through Stone Forest: 9054D grid drain, 9058D lift & turn drain, or 9050ZB Zero drain
- DO NOT use pop-up drains
- USE ONLY Stain-Free plumbers putty that specifically states safe for granite and marble



SI-IN-27 SIENA RECESSO INTEGRAL SINK

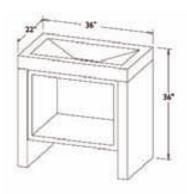
Available in: Siena Silver Gray (SSG) with alder wood insert ■ Please specify quantity and location of any faucet holes when ordering



■ Approx 675 lbs



SI-IN-36 SIENA RECESSO INTEGRAL SINK



■ Please specify quantity and location of any faucet holes

when ordering

■ Approx 675 lbs

with alder wood insert

Siena Silver Gray (SSG)

■ Available in:

- $\blacksquare \ \text{Required drains can be purchased through Stone Forest: 9054D grid drain, 9058D lift \& turn drain, or 9050ZB Zero drain}$
- DO NOT use pop-up drains
- USE ONLY Stain-Free plumbers putty that specifically states safe for granite and marble



CO4-CNC WAVE FRONT FARMHOUSE SINK



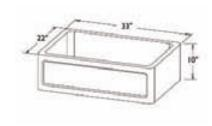
■ Available in: Honed basalt (HB)

■ Carved from a single block of stone

■ Approx 280 lbs



CO4-KT NEW HAVEN FARMHOUSE SINK



Available in: Honed basalt (HB)Polished Carrara marble (CA)

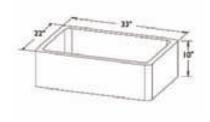
■ Carved from a single block of stone

■ Reverse side features flat polished face for simpler design option

■ Approx 280 lbs



CO4-33 FARMHOUSE SINK



■ Polished interior and rim with rough front apron

Available in: Beige granite (BE) Black granite (BL)

■ Approx 300 lbs

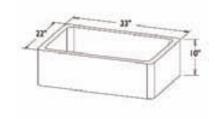
#### **IMPORTANT INFORMATION FOR ALL FARMHOUSE SINKS:**

- Thicker drain requires the use of an adjustable strainer like the Jaclo model #2804
- USE ONLY Stain-Free plumbers putty that specifically states safe for granite and marble
- We require use of Mountain Plumbing Perfect Grind disposer models MT444-3CFWD or MT555-3CFWD. Our stone farmhouse sinks will require the use of their extended flange, model MT207
- Due to size variations, final cabinet construction should be done with the sink on hand





CO4-33PF POLISHED FRONT FARMHOUSE SINK



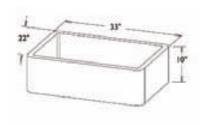
 Available in: Black granite, all polished (BL) Honed basalt, all honed (HB)

- Approx 300 lbs
- cUPC listed

NOTE: Our basalt material has some non-structural inclusions that appear as thin white lines in the stone. If this is not acceptable to your client, please choose another material.



CO4-NF NATURAL FRONT FARMHOUSE



- Black granite, polished interior and rim with natural front apron
- Carved from a single block of stone, each is unique. Color and texture will vary.
- Also Available as a double basin (C04-33D NF)
- Approx 300 lbs



CO4-OTD-42 SALUS POTTING SINK



- Available in: Honed Black granite (HONEBL)
- Angled sides for stand-alone or above counter use
- Pre-drilled with one faucet hole. Specify if more are needed.
- Approx 300 lbs

#### IMPORTANT INFORMATION FOR ALL FARMHOUSE SINKS:

- Thicker drain requires the use of an adjustable strainer like the Jaclo model #2804
- $\blacksquare$  USE ONLY Stain-Free plumbers putty that specifically states safe for granite and marble
- We require use of Mountain Plumbing Perfect Grind disposer models MT444-3CFWD or MT555-3CFWD. Our stone farmhouse sinks will require the use of their extended flange, model MT207
- Due to size variations, final cabinet construction should be done with the sink on hand



CO4-SR1 DROP-IN BAR SINK

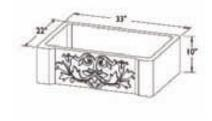


- Polished interior and rim, rough exterior
- Available in:Black granite (BL)

- Includes cutting board that fits over drain board
- Counter-bored to fit most 2" bar drains
- Approx 175 lbs



CO4-VO1 VERSAILLES FARMHOUSE SINK



Available in:Beige granite (BE)Papiro Cream marble (PA)

■ Approx 300 lbs





CP-04 COPPER FARMHOUSE SINK

- Antique Dark Finish
- Hand-crafted 16 gauge copper construction
- Stone Forest copper sinks are hand patinated. Expect variations in finish.
- Unique double wall construction on all sides enables a number of mounting options, including under-mount, flush mount, partially elevated and above counter



- Smooth finish on front, hammered finish on back can be reversed
- Foam filled for sound dampening
- Approx 45 lbs

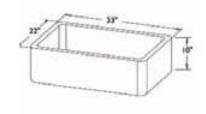
#### IMPORTANT INFORMATION FOR ALL FARMHOUSE SINKS:

- Thicker drain requires the use of an adjustable strainer like the Jaclo model #2804
- USE ONLY Stain-Free plumbers putty that specifically states safe for granite and marble
- We require use of Mountain Plumbing Perfect Grind disposer models MT444-3CFWD or MT555-3CFWD. Our stone farmhouse sinks will require the use of their extended flange, model MT207
- Due to size variations, final cabinet construction should be done with the sink on hand





CP-04-33CS COPPER STAINLESS FARMHOUSE SINK



- Hand-crafted 16 gauge copper and stainless steel construction
- Antique Dark Finish on Copper, brushed finish on Stainless
- Stone Forest copper sinks are hand patinated. Expect variations in finish.
- Unique double wall construction on all sides
- Smooth finish on front, hammered finish on back can be reversed
- Foam filled for sound dampening
- Approx 80 lbs



CP-14 COPPER VEGGIE SINK

- Available in 16 gauge copper with antique dark finish
- Stone Forest copper sinks are hand patinated. Expect variations in finish.
- Hammered interior sides with flat bottom
- Includes wood cutting board (see website)
- 3 1/2" drain will fit most disposals
- Approx 8 lbs



CP-22 BAR SINK



- 18 gauge stainless steel
- Hand Hammered finish
- Approx 15 lbs

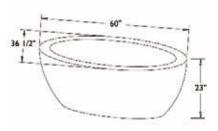
- Available in: Polished Stainless (PSS) Brushed Stainless (BSS)
- Approx thickness at drain is 0.25". Will fit most standard kitchen drains and disposals.

#### IMPORTANT INFORMATION FOR ALL FARMHOUSE SINKS:

- Thicker drain requires the use of an adjustable strainer like the Jaclo model #2804
- USE ONLY Stain-Free plumbers putty that specifically states safe for granite and marble
- We require use of Mountain Plumbing Perfect Grind disposer models MT444-3CFWD or MT555-3CFWD. Our stone farmhouse sinks will require the use of their extended flange, model MT207
- Due to size variations, final cabinet construction should be done with the sink on hand



C40-60 OVAL BATHTUB



■ Carved from a single block of granite or marble

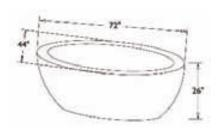
■ Granite tubs have chiseled exterior, marble tubs are polished on exterior

■ Approx 1800 lbs

■ cUPC® listed



C40-72 OVAL BATHTUB



■ Carved from a single block of granite or marble

■ Granite tubs have chiseled exterior, marble tubs are polished on exterior

■ Approx 2500 lbs

■ cUPC® listed



C41-68 OLD WORLD BATHTUB



- Carved from a single block of marble
- Available in: Carrara marble (CA)Luna Bianca (LB) Honed only
- cUPC® listed
- Approx 1800 lbs

- USE ONLY Stain-Free plumbers putty that specifically states safe for granite and marble
- Can be carved to fit most drain assemblies. Please specify location and model of drain when ordering.





C42-68 ROMAN BATHTUB



■ Available in: Carrara marble (CA)

■ Approx 1900 lbs

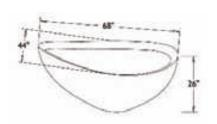
■ cUPC<sup>®</sup> listed



■ Available in: Black granite (BL) Carrara marble (CA) Cumulo granite (CG)

C46-68 **PAPILLON BATHTUB** 

> Limestone (LI) Sandstone (SN) Silver travertine (ST)



■ Approx 1800 lbs

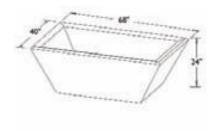
■ cUPC® listed



■ Available in: Carrara marble (CA)

C47-68 **RUBIX TUB** 

■ Approx 2800 lbs

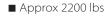


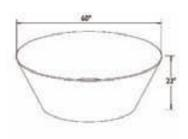
■ cUPC® listed



■ Available in: Siena Silver Gray (SSG)

C48-60 TAZZA BATHTUB





- USE ONLY Stain-Free plumbers putty that specifically states safe for granite and marble
- Can be carved to fit most drain assemblies. Please specify location and model of drain when ordering.



Photograpy: David Marlow, Eric Swanson, Andrew Johnson,

David Hoptman and Josh Zimber

Design: Michael Motley

All designs copyright 2017, Stone Forest, Inc., all rights reserved.

No part of this book may be reproduced in any form or by any means whatsoever without the express written consent of Stone Forest, Inc.

STONE FOREST | office & gallery: 213 S. St Francis Dr, Santa Fe, NM 87501
Workshop: 4525 Agua Fria, Santa Fe, NM 87507
phone 505.986.8883 | toll free 888.682.2987 | fax 505.982.2712
email orders to sales@stoneforest.com
info@stoneforest.com | stoneforest.com